



General profile

59%



41%

Male Female

BUSINESS

AVERAGE CURRENT ANNUAL SALARY



92 758 CHF





- 1. To have work/life balance
- 2. To be entrepreneurial or creative/innovative
- 3. To be a leader or manager of people

MOST REPRESENTED INDUSTRIES:



- 1. Banks
- 2. Financial Services
- 3. Tourism, Hospitality and Leisure Activities

76%



24%

Male Female

ENGINEERING

AVERAGE CURRENT ANNUAL SALARY



92 078 CHF

TOP CAREER GOALS:



- 1. To have work/life balance
- 2. To be a leader or manager of people
- 3. To be entrepreneurial or creative/innovative

MOST REPRESENTED INDUSTRIES:



- 1. Construction and Civil Engineering
- 2. Industrial engineering and manufacturing
- 3. Energy

86%



14%

Male Female

IT

AVERAGE CURRENT ANNUAL SALARY



100 815 CHF

TOP CAREER GOALS:



- 1. To have work/life balance
- 2. To be secure or stable in my job
- 3. To be entrepreneurial or creative/innovative

MOST REPRESENTED INDUSTRIES:



- Software, Computer Services, Multimedia
 Development, Digital Entertainment
- 2. Banks
- 3. Insurance



Ideal Employer Ranking

BUSINESS

- 1. Google
- 2. Rolex
- 3. Nestlé
- 4. Migros
- 5. UBS
- 6. SWISS
- 7. SBB CFF FFS
- 8. Swisscom
- 9. Schweiz Tourismus
- 10. Die Bundesverwaltung

ENGINEERING

- 1. SBB CFF FFS
- 2. Google
- 3. ABB
- 4. Rolex
- 5. Siemens
- 6. Nestlé
- 7. RUAG
- 8. Roche
- 9. CERN
- 10. Novartis

Т

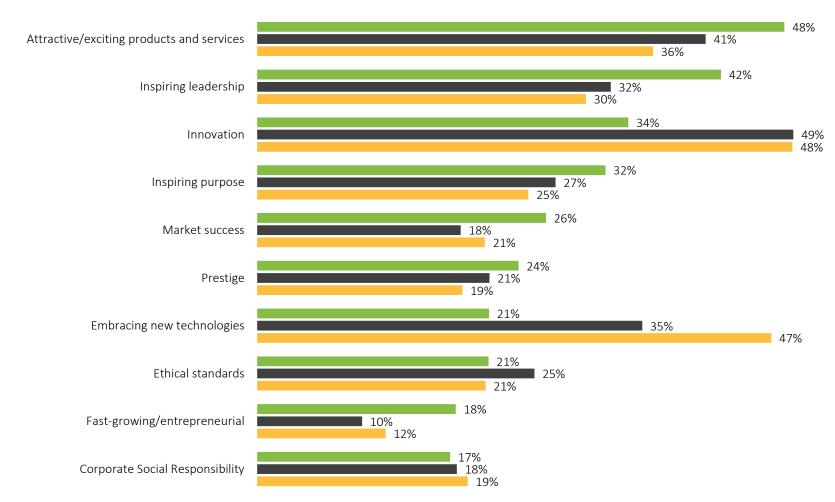
- 1. Google
- 2. Microsoft
- 3. Swisscom
- 4. CERN
- 5. IBM
- 6. SBB CFF FFS
- 7. UBS
- 8. Die Bundesverwaltung
- 9. Die Post
- 10. Credit Suisse



Employer Reputation & Image

Attractive attributes





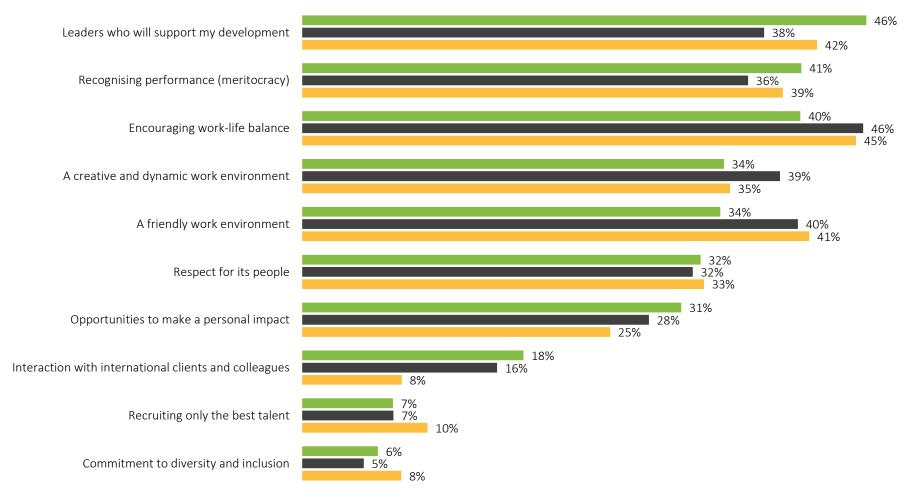




People & Culture

Attractive attributes





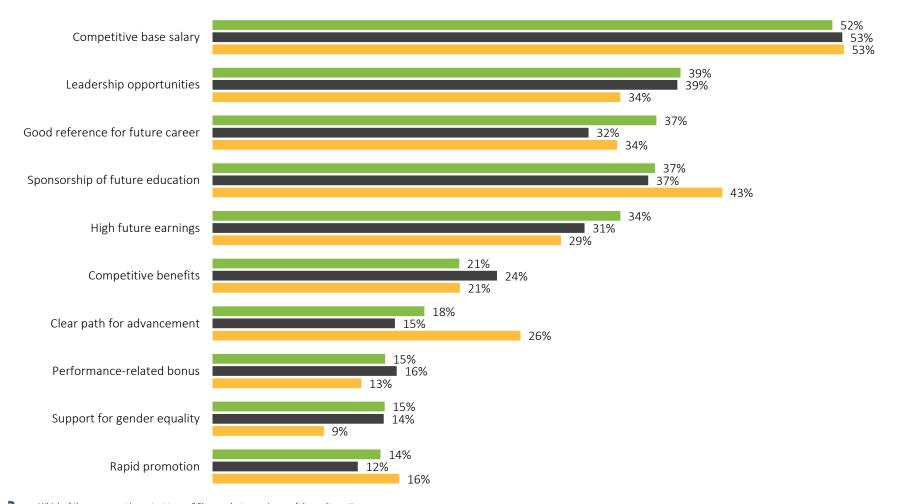
BusinessEngineeringIT



Remuneration & Advancement Opportunities

Attractive attributes





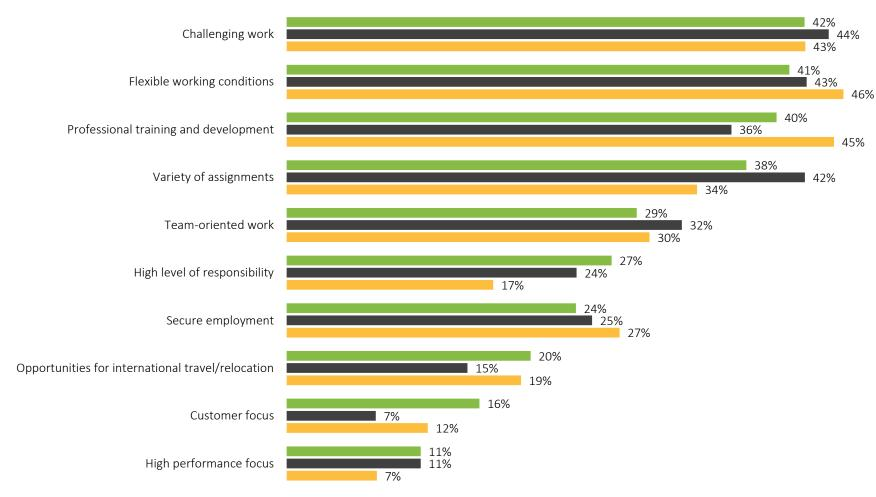
BusinessEngineeringIT



Job Characteristics

Attractive attributes

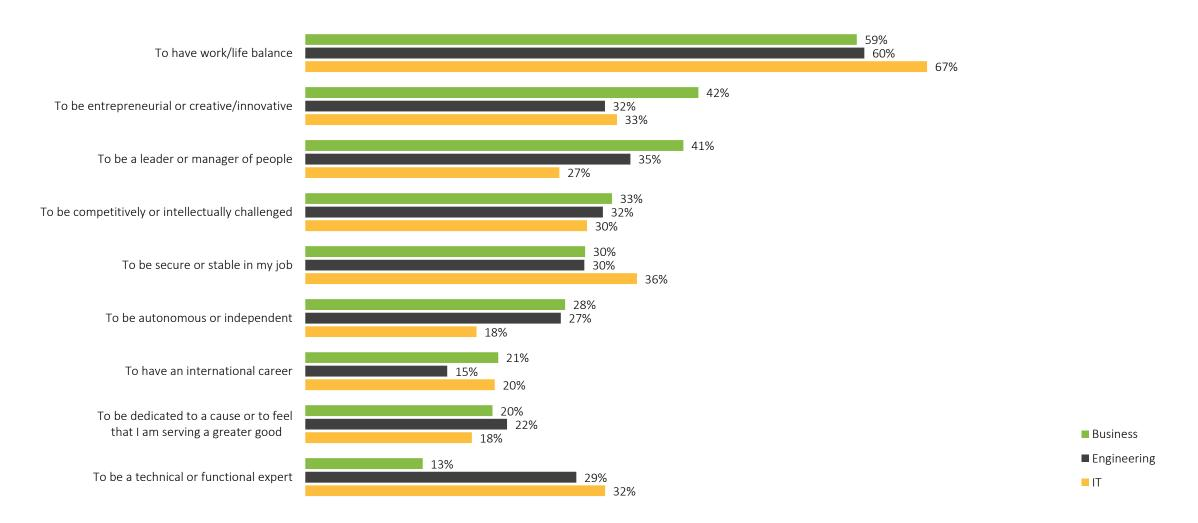








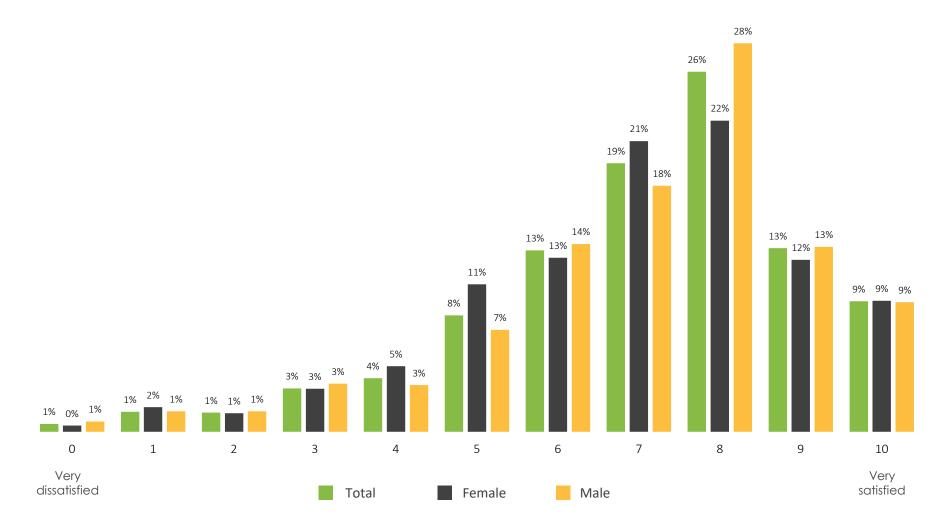
Career goals







Are professionals satisfied with their current employer?



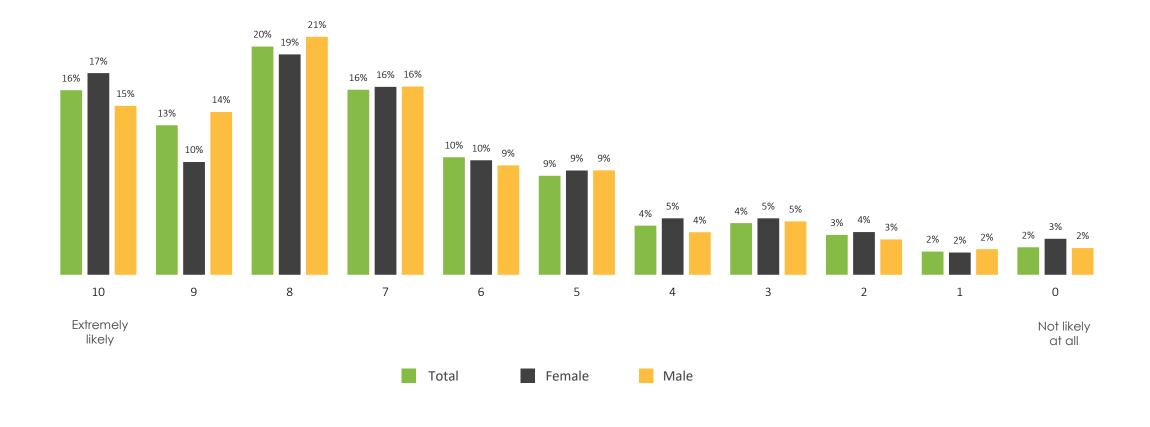
[•] How satisfied are you with your current employer?

[•] Scale: 1 = Very dissatisfied and 10 = Very satisfied

[•] The results show your target group's opinions of their current employer.



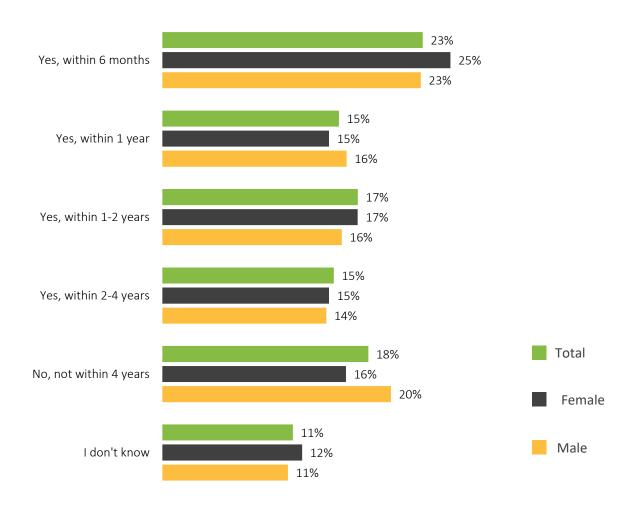
How likely are professionals to recommend their current employer?



How likely are you to recommend your current employer to a friend? Please rate using a scale from 0 to 10, where 0 represents "Not likely at all" and 10 "Extremely likely"

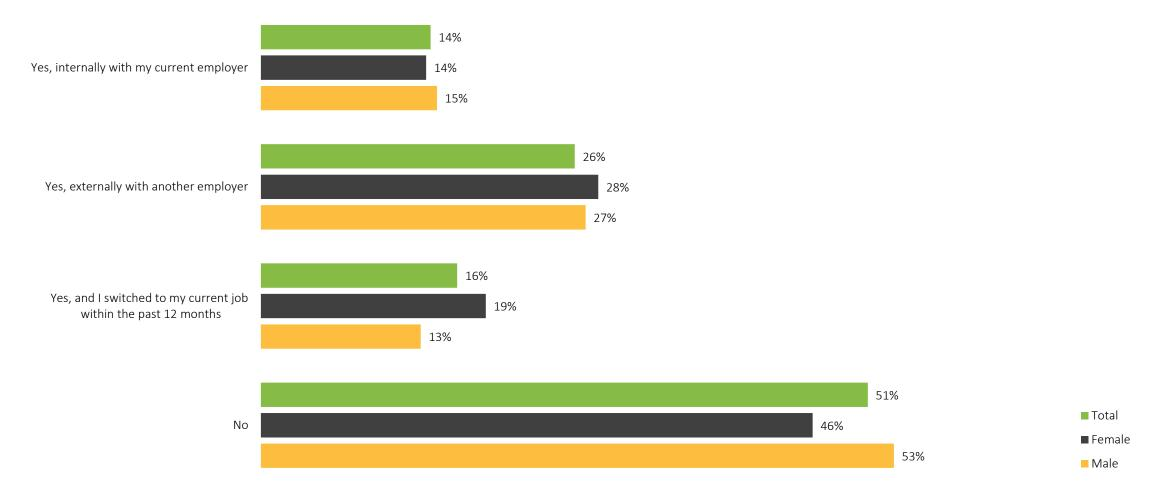


Are professionals interested in changing their employer?





Are professionals applying for new jobs?





QUESTIONS? PR Contact

melanie.outman@universumglobal.com